SEL-421

Protection, Automation, and Control System

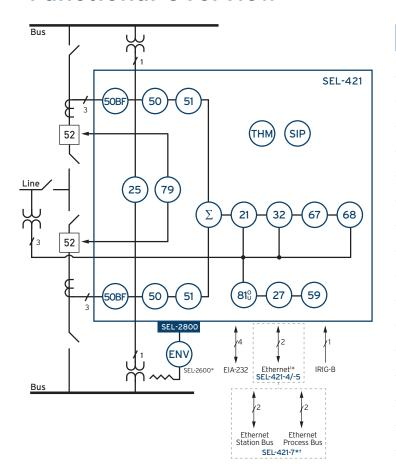


Combine subcycle line protection with complete substation bay control

- Subcycle distance protection minimizes damage and expensive repairs on transmission lines.
- Comprehensive communications protocols and advanced automation functions allow customization for different applications.
- Two-breaker bay control provides protection flexibility in one device.
- SEL Time-Domain Link (TiDL®) and Sampled Values (SV) technologies transform the way you modernize your substation.



Functional Overview



ANSI Num	nbers/Acronyms and Functions
21	Phase and Ground Distance
25	Synchronism Check
27	Undervoltage
32	Directional Power
50	Overcurrent
50BF	Dual Breaker Failure Overcurrent
51	Time-Overcurrent
59	Overvoltage
67	Directional Overcurrent
68	Out-of-Step Block/Trip
79	Single-/Three-Pole Reclosing
81 (O,U)	Over-/Underfrequency
85 RIO	SEL MIRRORED BITS® Communications
DFR	Event Reports
ENV	SEL-2600*
НМІ	Operator Interface
LGC	Expanded SELogic® Control Equations
MET	High-Accuracy Metering
PMU	Synchrophasors
SER	Sequential Events Recorder

Additiona	l Functions
BRM	Breaker Wear Monitor
LDE	Load Encroachment
LOC	Fault Locator
SBM	Station Battery Monitor
SIP	Software-Invertible Polarities
SV	IEC 61850-9-2 Sampled Values Technology*†
THM	IEC 60255-Compliant Thermal Model
TiDL	Time-Domain Link Technology*

¹Copper or fiber-optic *Optional feature

 ${}^{\rm t}\! {\rm TiDL}$ and SV relays receive current and voltage values from remote merging units.

Key Features

Distance and Directional Overcurrent Protection

The SEL-421 Protection, Automation, and Control System protects critical transmission lines with high-speed quadrilateral, mho distance, and directional elements. Implement optional subcycle distance elements and series compensation logic to reduce operating times and improve system stability. You can invert individual or grouped CT or PT polarities to account for field wiring or protection zone changes.

Comprehensive Monitoring

Incorporate IEEE C37.118 synchrophasor measurements into wide-area protection and control systems. High-accuracy time correlation improves event report analysis.

Advanced Communications

Use serial or Ethernet communications to improve station integration. A variety of protocols are available, including MIRRORED BITS communications, DNP3 LAN/WAN, the Simple Network Time Protocol (SNTP), the Parallel Redundancy Protocol (PRP), the IEEE 1588 Precision Time Protocol Version 2 (PTPv2), and IEC 61850 Edition 2.

Digital Secondary System Technologies


Modernize your substation by applying SEL TiDL technology or SEL SV technology. Both of these digital secondary system solutions replace copper wires with fiber-optic cables to increase safety, reduce costs associated with using copper wires, and limit the impact of electromagnetic interference.

TiDL is a simple and secure point-to-point solution that is easy to implement, with no external time source or network engineering required. SEL-TMU TiDL Merging Units placed in the yard digitize signals and transmit them over fiber-optic cables to the SEL-421-7 TiDL relay in the control house.

SEL SV combines protection in the merging unit with the flexibility of IEC 61850-9-2 to increase power system reliability. The SEL-421-7 SV merging unit digitizes signals and transmits them via Ethernet over fiber-optic cables to an SEL-421-7 SV relay, other SEL-400 series SV relays, or other manufacturers' IEC 61850-9-2 SV-compliant relays in the control house.



Product Overview—SEL-421-4/-5 Relay



Communications protocols include FTP, Telnet, synchrophasors, DNP3 LAN/WAN, PRP, IEEE 1588 PTPv2,** and IEC 61850 Edition 2.*

High-current interrupting output contacts increase contact robustness and reliability.

Use one front and three rear EIA-232 ports for MIRRORED BITS communications, DNP3, SCADA, and engineering access.



Six current and six voltage analog inputs support complete bay control and protection as well as two-breaker bay applications.

Choose from a vertical or horizontal, panel-mount or rack-mount chassis and different size options.

Choose from power supply options such as 24–48 Vdc; 48–125 Vdc or 110–120 Vac; or 125–250 Vdc or 110–240 Vac.

^{*}Optional feature

^{**}For PTPv2 implementation, Ports 5A and 5B must be ordered as an option.

Applications

Reliable Distance Protection

The SEL-421 has reliable distance protection with five zones of phase and ground (mho and quadrilateral) distance elements. Coupling capacitor voltage transformer (CCVT) transient overreach logic optimizes performance and enhances Zone 1 distance element security. The Best Choice Ground Directional Element® logic eliminates the need for multiple settings. In addition, with full pilot scheme settings, it is easy to integrate the SEL-421 into your existing distance protection schemes. Choose from POTT, DCUB, PUTT, DCB, and DTT schemes.

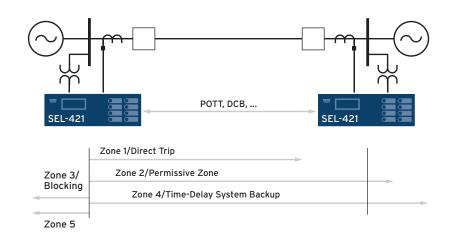
Thermal Overload Protection

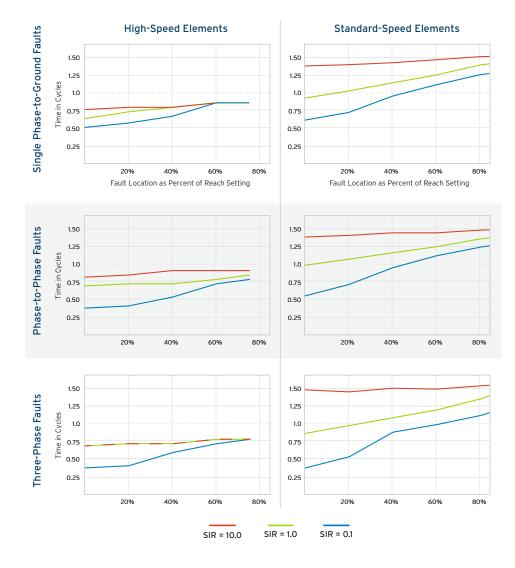
Use the three independent IEC 60255-149 thermal elements to activate a control action, issue an alarm, or trip when the conductor temperature is high as a result of adverse operating conditions. The SEL-2600 RTD Module can provide ambient temperature measurements.

Secure, High-Speed Tripping

Optional high-speed elements use a combination of half-cycle filtered inputs with superimposed components to achieve high-speed operation while maintaining security for out-of-zone faults. Use an SEL-421 with standard-speed elements where operation times of under 1.5 cycles are sufficient, with the capability to upgrade to subcycle operation times if system conditions change.

Apply MIRRORED BITS communications between relays using fiber-optic transceivers for relay-to-relay signal transmission in 3 to 6 ms. CCVT transient detection, fast and secure loss-of-potential (LOP) blocking, and load-encroachment logic provide additional security in all SEL-421 models.





Dual CT Applications

The SEL-421 works with ring-bus, breaker-and-a-half, or other two-breaker schemes. You can combine currents within the relay from two sets of CTs for protection functions while keeping them separately available for monitoring and station integration applications.

Out-of-Step Blocking and Tripping

During power swings, the relay automatically selects either out-of-step blocking or tripping. Out-of-step blocking enhances your security by blocking distance elements during stable power swing conditions. During unstable power swing conditions, the SEL-421 implements out-of-step tripping to maintain generation load balance. The SEL-421 provides both conventional out-of-step logic using dual blinders and zero-settings out-of-step logic that simplifies the implementation.

Bay Control, Reclosing, and Breaker Failure Detection

The SEL-421 provides complete bay control, reclosing, and breaker failure protection, increasing your flexibility for different station configurations. For double-breaker arrangements, you can monitor the current for each breaker separately or combine the currents for protection purposes. You can also monitor the circuit breaker performance, including average and last tripping times, motor run times, and contact interrupting duty.

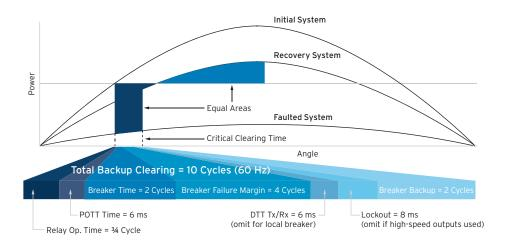
Underfrequency Load Shedding

Operate six levels of frequency elements as either an underfrequency or an overfrequency element. The frequency elements are suited for applications such as underfrequency load shedding and restoration control systems.



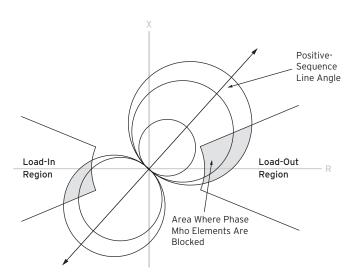
High-Speed Breaker Failure for Two Breakers

The SEL-421 applies fast open-phase detection logic to detect an open phase in less than one cycle, leading to shorter breaker failure margin times. By combining high-speed tripping with shorter breaker failure margin times, the SEL-421 helps increase line loading while maintaining stability.



Secure Protection Under High Loads

Prevent operation of the phase distance elements under high-load conditions with built-in load-encroachment logic. This feature permits the load to enter a predefined area of the phase distance characteristic without causing a trip.



Load-encroachment characteristic.



Synchrophasors

To significantly improve your system's performance, SEL offers complete synchrophasor solutions, including hardware, communications, viewing and analysis software, data collection, and data archiving. The SEL-421 provides real-time system state measurement with time-synchronized voltages and currents in the IEEE C37.118 standard format. In addition, SEL-5078-2 SYNCHROWAVE® Central Software or third-party software allows you to view and analyze system phase angles, load oscillations, voltage profiles, and other critical system information.

High-Accuracy Time Stamping

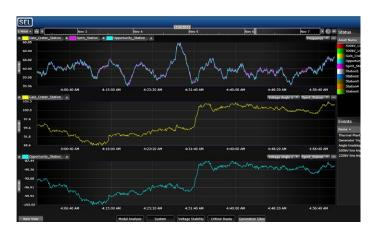
The SEL-421 time-tags binary COMTRADE event reports with real-time accuracy of better than 10 $\mu s.$ View system state information at the time of faults or with timed triggers, across the entire system. Use system state information to validate system models as well as to improve transfer limits and system stability. SNTP is capable of 5 ms accuracy over Ethernet and makes a good backup to more accurate IRIG-B or PTP time synchronization.

Simplified System Setup and Analysis

With AcSELERATOR QuickSet® SEL-5030 Software, you can develop relay settings offline, program SELogic control equations, and analyze post-fault event reports.

Enhanced Automation

The SEL-421 provides enhanced automation features, including 32 programmable elements for local control, remote control, protection latching, and automation latching.



SYNCHROWAVE Central Software provides visualization and analysis of power system operating conditions.

Custom Applications With SELogic Control Equations

The SEL-421 enables math and logic combinations of analog and digital values. You can adapt system control based on prefault conditions, scale analog values, and latch momentary inputs for SCADA retrieval.

Digital Fault Recording

Combine relaying reliability with true digital fault recorder (DFR) functionality. The SEL-421 Relay's high-speed sampling (8 kHz) and COMTRADE output provide advanced oscillography. Use the QuickSet graphical user interface for harmonic analysis and easy report generation.



SEL TIDL Process Bus Solutions

SEL Time-Domain Link (TiDL) technology is a protection-centered digital secondary system solution engineered with simplicity in mind. This technology minimizes cybersecurity risks and network engineering by using point-to-point communications and a nonroutable protocol. A TiDL-based solution does not require an external time reference.

Simple Architecture

SEL-TMU devices are placed in the yard close to the primary equipment and digitize discrete I/O signals and analog data, such as voltages and currents. These data are then transported over fiber-optic cables to an SEL-421-7 TiDL relay in the control house. The point-to-point architecture simplifies implementation and drives overall maintenance and maintenance costs down.

Data-Sharing Capabilities

Each SEL-TMU can be paired with up to four SEL-400 series TiDL relays. This data-sharing capability allows design flexibility, and point-to-point connections simplify system expansion.

Built-In Data Synchronization

TiDL relays measure the path delay between the relay and the merging unit on each connected port to align current and voltage measurements acquired from different merging units. This eliminates the need for external time sources, such as GPS clocks, for synchronization. All data from the SEL-TMU devices are synchronized with each other regardless of the number of units connected to the SEL-421-7 relay or the length of the fiber.

Strong Cybersecurity Posture

The dedicated, deterministic TiDL system helps secure mission-critical systems. The isolated point-to-point connections and the absence of switches and routers reduce the electronic security perimeter and limit attack points. This security-minded architecture prevents remote access, and its simplicity eliminates the need for managing port access.

Minimal Training Required

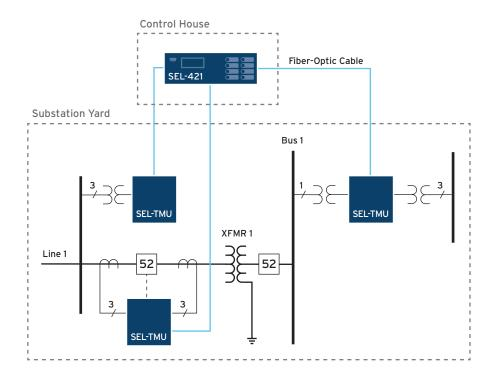
The relay settings for the SEL-421-7 TiDL relay are the same as those in all popular SEL-400 series models, providing consistency and simplicity. You can use the same protection schemes and applications for complete feeder protection.

Flexible Communications Options


The SEL-421 can be configured with a five-port Ethernet card supporting PRP or failover functionality to increase system availability. Use PTPv2 on process bus or station bus ports to provide time synchronization.

This card also features dedicated ports and IP addresses for station bus and engineering access networks to provide selective access control.

Use small form-factor pluggable (SFP) transceivers on process bus, station bus, and engineering access ports. Single- and multimode communications options provide increased flexibility.



SEL-421-7 With TiDL Technology



SEL SV-Based Process Bus Solutions

SEL Sampled Values (SV)-based solutions are communications-centric, network-based solutions that combine protection in the merging unit with the flexibility of IEC 61850-9-2.

Networked Architecture

The SEL-421-7 SV relay (subscriber) in the control house receives digitized analog signals from SV merging units (publishers) in the yard via a fiber-based Ethernet network. SEL SV-based solutions allow you to create a flexible Ethernet-based network using tools such as software-defined networks or VLANs. You can use SEL software-defined networking (SDN) switches to provide centralized traffic engineering and improve Ethernet performance. SEL SDN switches act as transparent PTP clocks that support the IEEE C37.238 power system profile, ensuring submicrosecond time synchronization of the end devices.

Merging Units With Built-In Protection

Some SEL relays can be used as SV merging units. Apply the SEL-421-7 merging unit for complete line protection, including five zones of subcycle mho and quadrilateral distance elements. Use the SEL-401 Protection, Automation, and Control Merging Unit, which can also be used with the SEL-421-7 SV relay, for overcurrent and breaker failure protection. If IEC 61850 network communications are lost, the SEL merging units provide backup standalone protection.

Interoperability

SEL-421-7 SV relays and merging units as well as other SEL SV devices are fully compliant with IEC 61850-9-2 and the UCA 61850-9-2LE guideline. You can use them with primary equipment that generates SV streams or with other manufacturers' SV-compliant units.

Advanced Network Monitoring and Diagnostic Tools

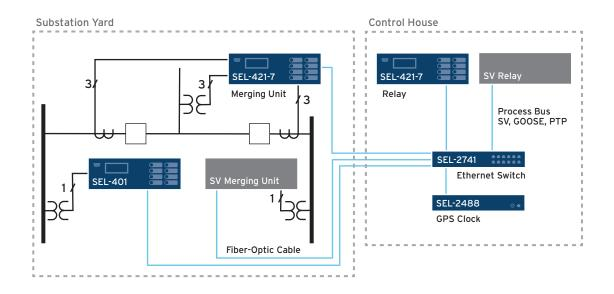
The SEL-421-7 SV relay provides advanced network monitoring and diagnostic tools through standard IEC 61850 logical nodes. Additional diagnostic information and statistics are available through COM SV, GOO, ETH, and COM PRP commands, which aid in troubleshooting. The TEST SV command allows you to check the network connectivity as well as the CT and PT ratios between publisher and subscriber devices.

Flexible Communications Options


The SEL-421 can be configured with a five-port Ethernet card supporting PRP or failover functionality to increase system availability. Use PTPv2 on process bus or station bus ports to provide time synchronization.

This card also features dedicated ports and IP addresses for station bus and engineering access networks to provide selective access control.

Use SFP transceivers on process bus, station bus, and engineering access ports. Single- and multimode communications options provide increased flexibility. All ports support 100 Mbps SFPs, and process bus ports also support 1 Gbps SFPs.




SEL-421-7 SV Merging Unit



Six current and six voltage analog inputs support signal digitization and local protection schemes.

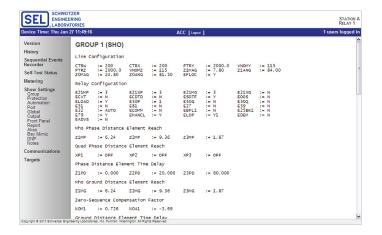
SEL-421-7 SV Relay



Accessibility and Communications

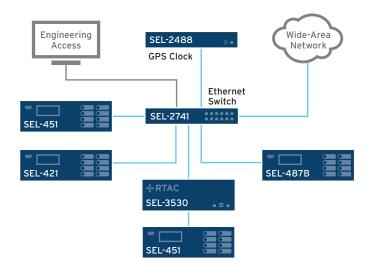
Built-In Web Server

Access basic SEL-421 information on a standard Ethernet network with the built-in web server. From there you can view relay status, Sequential Events Recorder (SER) data, metering information, and settings. For increased security, web server access requires a relay password and the information is limited to a read-only view.



Ethernet-Based Communications

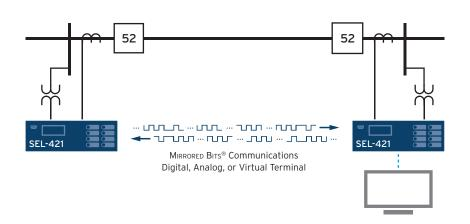
An Ethernet communications card enables you to communicate using a variety of protocols, including FTP, HTTP, DNP3, PTPv2, PRP, Telnet, Synchrophasors, and IEC 61850 Edition 2. Select between copper, fiber, or a combination of port types.



MIRRORED BITS Communications

MIRRORED BITS communications is a field-proven technology that provides simple and powerful bidirectional digital communications between devices.

MIRRORED BITS communications can transmit/receive information between upstream relays and downstream recloser controls to enhance coordination and generate faster tripping for downstream faults.



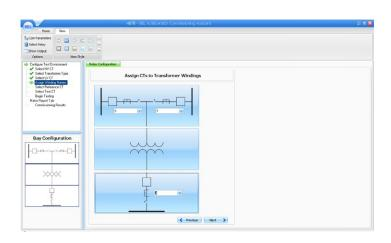
Setting and Commissioning Software

Save Time and Eliminate Costly Errors With SEL Commissioning Assistant Software

SEL Commissioning Assistant Software recommends matrix compensation settings after automatically identifying incorrect field wiring and improper CT configurations, such as incorrect CT polarities, inconsistent CT ratios, or crossed phases.

Apply the Commissioning Assistant in Five Easy Steps

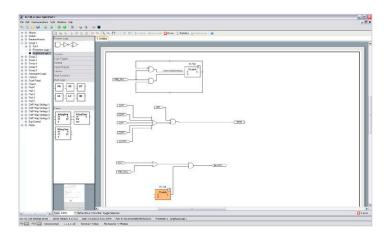
- 1. Define the system one-line diagram.
- 2. Assign any two windings to conduct a test.
- 3. Validate the current flow, CT ratios, and polarity.
- 4. Run the test to start the matrix calculation process.
- 5. Document and implement the correct compensation matrix recommended for the transformer application.



Simplify the SEL-421 Configuration Process With the Graphical Logic Editor (GLE)

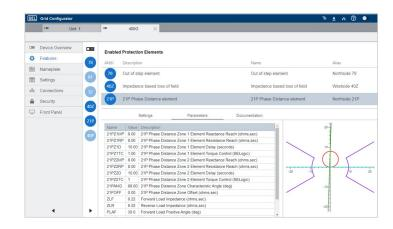
With the GLE, you can view SELogic control equations graphically and document settings files for easier validation and commissioning. You can also convert existing SELogic control equations to easy-to-read diagrams and save diagrams with your QuickSet software settings.

The GLE capability in QuickSet makes it easy to design new SELogic control equations with the convenient diagram navigation tool, drag-and-drop interface, function block diagrams, and automatic layout function. You can manage your control diagrams with a full element palette. The GLE aids in reducing design errors and reducing the time and expense of commissioning relays.



Next-Generation Configuration Software

Included with the TiDL and SV devices, SEL Grid Configurator is a new software tool that allows engineers and technicians to quickly create, manage, and deploy settings for SEL power system devices. It features a modern interface designed for ease of use, with powerful protection visualization and comprehensive reporting to reduce device deployment complexity.



SEL-421 Specifications

General	
AC Current Inputs (6 total)	5 A nominal 1 A nominal
AC Voltage Inputs (6 total)	0-300 V _{L-N} operational
Communications Protocols	FTP, Telnet, SEL ASCII, SEL Fast Message, synchrophasors, DNP3, PRP, PTPv2, and IEC 61850 Edition 2 (optional)
Communications Ports	Serial Ports One front-panel and three rear-panel EIA-232 serial ports
	300-57,600 bps
	Two-Port Ethernet Card Two 100BASE-FX fiber-optic network ports
	Four-Port Ethernet Card Four 10/100BASE-T twisted-pair network ports, or
	Four 100BASE-FX fiber-optic network ports, or
	Two 10/100BASE-T twisted-pair network ports and two 100BASE-FX fiber-optic network ports
	Five-Port Ethernet Card Two 100/1000BASE SFP ports
	Three 100BASE SFP ports

TiDL Ports	Fiber-optic ports: 8 Range: ~2 km Data rate: 100 Mbps Protocol: SEL T-Protocol
SV Ports	Subscriber: As many as 7 SV data streams Publisher: As many as 7 SV data streams Data rate: 4.8 kHz for 60 Hz system, 4 kHz for 50 Hz system Protocol: IEC 61850-9-2
Precise-Time Input	Demodulated IRIG-B time input and PTPv2
Processing	AC voltage and current inputs: 8,000 samples per second Protection and control processing: 8 times per power system cycle
Power Supply	24–48 Vdc 48–125 Vdc or 110–120 Vac 125–250 Vdc or 110–240 Vac
Operating Temperature	-40° to +85°C (-40° to +185°F)



SEL SCHWEITZER ENGINEERING LABORATORIES

Making Electric Power Safer, More Reliable, and More Economical +1.509.332.1890 | info@selinc.com | selinc.com

